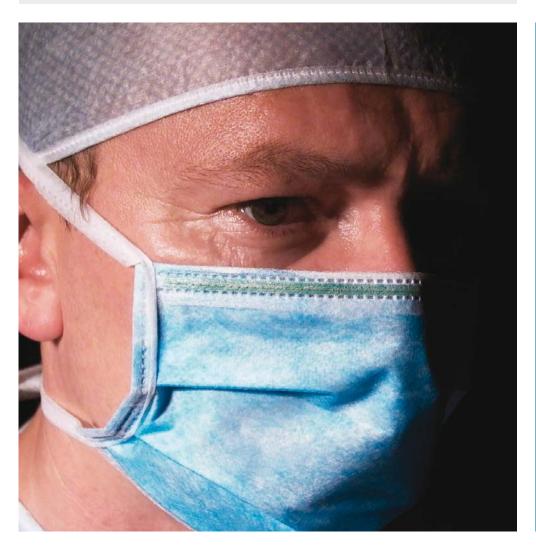
More Precision





Measurement technology for medical, pharmaceutical & biotechnological applications



About us

Micro-Epsilon is a medium-sized, family-run company, a leader in the field of measurement technology. For more than 40 years, we have been a top performer, providing our customers with unsurpassed solutions in precision measurement and inspection. Our product portfolio ranges from sensors for non-contact displacement and distance measurement, IR temperature measurement and colour recognition systems to systems for dimensional measurement and defect detection.

Sensors for medical technology, pharma and biotech


Sensors and measurement technology are being used increasingly in the growth industries of medical technology, pharmaceuticals and biotechnology, where they are enhancing quality and efficiency in a sustainable way. Micro-Epsilon is constantly developing measurement solutions for these sectors, in which it represents a competent partner. An overview of some successful projects completed by us are described in this brochure.

Partnerships with customers

With above-average R&D activity, a high degree of expertise and a broad network of partnerships, we are creating innovative sensor products of the highest precision. Partnerships are essential in achieving such levels of excellence. That is why we view our customers as business partners. We want to win – together – with them.

Position measurement on X-ray machines

Task:Aligning the X-ray tubes to the cameraSolution:Position measurement of all moving components
for the synchronised control of the X-ray machineSensor:wireSENSOR





Special feature: Ultra sharp images via perfectly aligned technology



Projection position mammography device

Task:	Automatically approaching projection
	positions for specific images
Solution:	Displacement measurement of the movement,
	in order to use the data in the controller.
Sensor:	wireSENSOR

Special feature: Support for the assistant in aligning the mammography device

Recumbent position on patient beds

Task:Storing and retrieving recumbent positionsSolution:Integration of sensors into joints for position measurementSensor:wireSENSOR





Special feature: Due to the measuring wire, the sensors can be accommodated at any position in the bed



Position of the surgical microscope

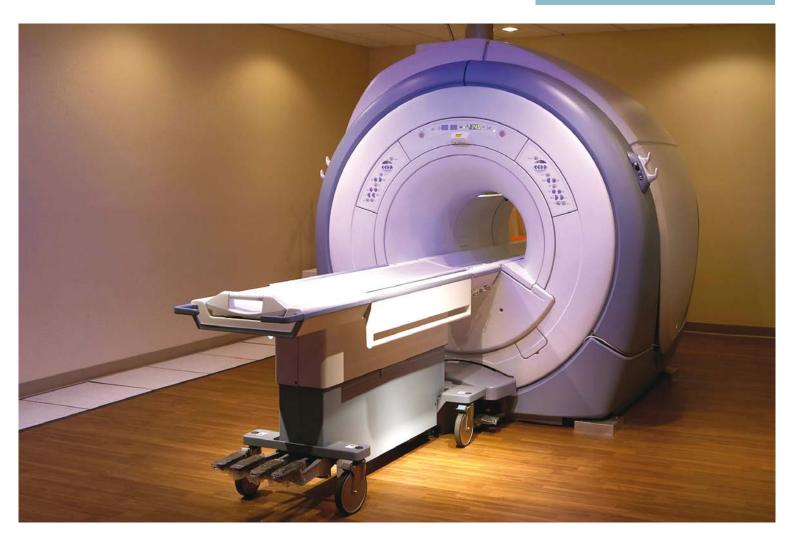
- Task: Absolute movement correction of a surgical microscope
- Solution: Integration of high-resolution capacitive sensors that detect any change in position
- Sensor: capaNCDT capacitive sensors

Special feature: High visual stability of images during the operation

Recumbent position during computer tomography

Task:Measurement of the recumbent position for 3D reconstruction
of the imagesSolution:Integration of high resolution wire sensors in the patient bedSensor:wireSENSOR

Special feature: Any desired 3D section can be created with the volume data set



Angular position of the assistance robot

Task:Support of operator during minimal invasive proceduresSolution:Automatically moving the endoscope on the assistance robotSensor:wireSENSOR

Special feature: The sensors are X-ray-neutral and housed below the patient bed



Recording the diameter of stents

Task: Quality assurance of stents after production

Solution: Random testing of diameter and monitoring the wire of the stents

Sensor: confocalDT confocal sensors





Special feature: Exact wire thickness ensures the function and quality of the stents

Lattice structure of stents

Task:	Internal inspection of the lattice structure of stents
Solution:	Checking the structure visually using endoscopes
Sensor:	Eltrotec endoscope




Special feature: Checking the stents for burrs and structural distortions

Measuring dental samples

Task:	Investigation of the occlusal (contact with an opposing tooth)
	surfaces of dental implants and checking for signs of wear
Solution:	High-resolution digitalisation of the implant using a
	displacement sensor
Sensor [.]	confocalDT confocal sensor





Special feature: Up to four implants can be scanned at the same time



Monitoring the quality of arch wire

Task:	Monitoring arch wire performance after
	automatic bending
Solution:	Contour test on three axes using micrometers
Sensor:	optoCONTROL ODC optical micrometer

Special feature: Faster treatment time due to perfectly bent arch wires



Foil temperature on the dental thermoforming unit

Task: Temperature measurement of dental film for thermoforming

Solution: Non-contact temperature measurement of the foil using infrared sensors

Sensor: thermoMETER CS OEM temperature sensor




Special feature: The miniature sensor hardly affects the design of the device

Motion measurement in rehab and fitness equipment

Task:Logging the movement of the deviceSolution:Position measurement and counting the movements madeSensor:wireSENSOR



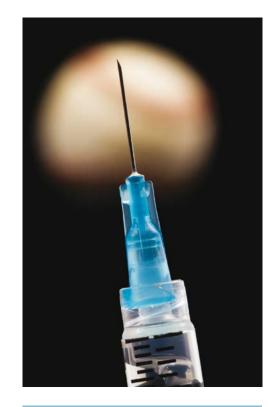


Special feature: Optimal training through logging of training data

Inserting needles in cannulas (tubes)

Task:Determining the ideal time for needle adherenceSolution:Temperature monitoring with infrared sensorsSensor:thermoMETER temperature sensors



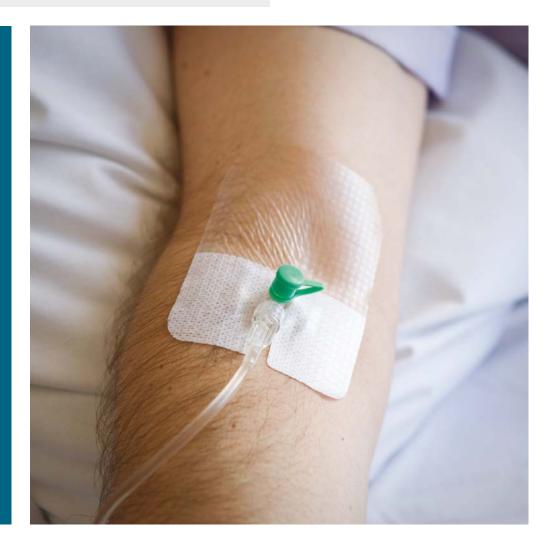


Special feature: Firm fit of the needle in the cannula (tube)

Colour assignment with cannula holders

Task:Assignment of the cannula holder to the correct cannula diameterSolution:Colour measurement of the cannula holder during productionSensor:colorSENSOR colour sensor





Special feature: Automatic sorting of parts in production

Detection of hose thickness

Task:	High quality due to consistent hose wall thicknesses
Solution:	Layer-thickness measurement using a non-contact sensor
Sensor:	confocalDT confocal sensor




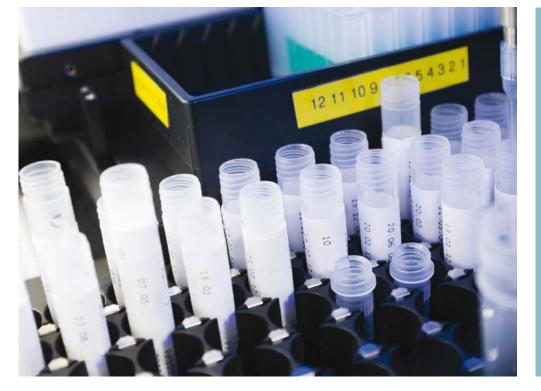


Special feature: One sensor is sufficient for checking multiple layers in the hose

Fill level in a microtitre

Task:Accurate dosing while automatically pipetting microtitresSolution:Micrometer accuracy filling level measurement using a confocal sensorSensor:confocalDT confocal sensor





Special feature: Measurement of all liquids

Contour of glass capillaries

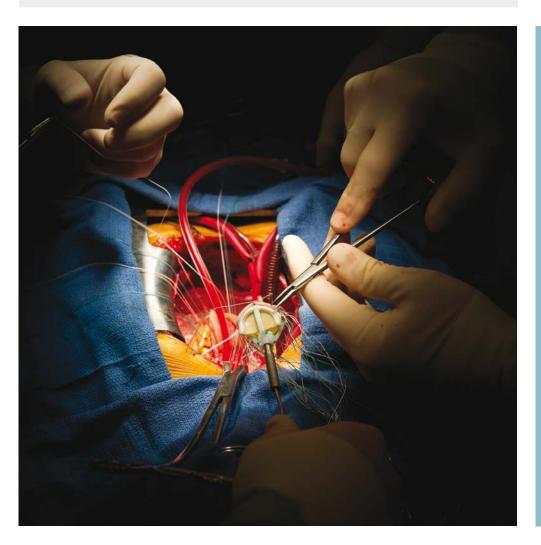
Task:	Quality assurance of the production
	of glass capillaries
Solution:	Checking the diameter and layer
	thickness of glass capillaries
Sensor:	confocalDT confocal sensor



Special feature: Measuring and classifying several layers using one sensor

Measuring membrane thickness

Task:	Functional assurance of the membrane for ventricular pumps
Solution:	Non-contact thickness measurements during production
Sensor:	confocalDT confocal sensor



Special feature: Consistently high quality and service life of the membrane

Checking the wear of tablet presses

- Task: Constantly stamping pressed tablets
- Solution: Displacement measurement system integrated in the tablet punch to check the wear of the punch

Sensor: optoNCDT laser sensor

Special feature: Accurate determination of the system's maintenance intervals to minimise costs



Determining tablet size

Task:	Monitoring tablet size during production
Solution:	Height measurement and classification of pressed tablets
Sensor:	optoCONTROL ODC optical micrometer



Special feature: Constant tablet size over a long period



Testing the active ingredients of tablets

Task:Constant distance of the Raman microscope from the tabletSolution:Precise surface topography of the tablet using a confocal sensorSensor:confocalDT confocal sensor





Special feature: Due to the high resolution, the distance from the microscope to the tablet is kept exactly constant





Foreign bodies in the tablet packaging process

- Task: Recognising foreign bodies between the individual layers of the blister packs
- Solution: Recognising tablet parts and foreign objects, ejecting defective blister packs
- Sensor: mainSENSOR magneto-inductive sensor

Special feature: Foreign bodies are detected indirectly via a lever



Recognising the tablet colour

Task:	Putting the correct tablets in the correct packs
Solution:	Checking the colour of the tablets before
	packaging
Sensor:	colorSENSOR colour sensor

Special feature: "Duds" are found and can be rejected



Temperature measurement of batteries

- Task: Monitoring the temperature of high-performance batteries
- Solution: Non-contact temperature sensor for monitoring the assembly of the battery
- Sensor: thermoMETER temperature sensor

Special feature: No defective batteries are manufactured or delivered

MICRO-EPSILON Headquarters Koenigbacher Str. 15 94496 Ortenburg / Germany Tel. +49 (0) 8542 / 168-0 Fax +49 (0) 8542 / 168-90 info@micro-epsilon.com www.micro-epsilon.com